

University of Pennsylvania ScholarlyCommons

Departmental Papers (SPP)

School of Social Policy and Practice

11-2014

A Systematic Review of the Epidemiology of Nonfatal Strangulation, a Human Rights and Health Concern

Susan B. Sorenson University of Pennsylvania, sorenson@sp2.upenn.edu

Manisha Joshi

Elizabeth Sivitz University of Pennsylvania

Follow this and additional works at: http://repository.upenn.edu/spp_papers
Part of the Domestic and Intimate Partner Violence Commons, and the Epidemiology Commons

Recommended Citation

Sorenson, S. B., Joshi, M., & Sivitz, E. (2014). A Systematic Review of the Epidemiology of Nonfatal Strangulation, a Human Rights and Health Concern. Retrieved from http://repository.upenn.edu/spp_papers/172

Sorenson, S. B., Joshi, M., & Sivitz, E. (2014). A systematic review of the epidemiology of nonfatal strangulation, a human rights and health concern. *American Journal of Public Health, 104*(11), e54-e61. DOI: 10.2105/AJPH.2014.302191 This article is Open Access.

This paper is posted at ScholarlyCommons. http://repository.upenn.edu/spp_papers/172 For more information, please contact libraryrepository@pobox.upenn.edu.

A Systematic Review of the Epidemiology of Nonfatal Strangulation, a Human Rights and Health Concern

Abstract

We reviewed the literature on the epidemiology of nonfatal strangulation (also, albeit incorrectly, called choking) by an intimate partner.

We searched 6 electronic databases to identify cross-sectional, primary research studies from 1960 to 2014 that reported national prevalence estimates of nonfatal strangulation by an intimate partner among community-residing adults. Of 7260 identified references, 23 articles based on 11 self-reported surveys in 9 countries met the inclusion criteria. The percentage of women who reported ever having been strangled by an intimate partner ranged from 3.0% to 9.7%; past-year prevalence ranged from 0.4% to 2.4%, with 1.0% being typical.

Although many epidemiological surveys inquire about strangulation, evidence regarding its prevalence is scarce. Modifying or adding a question to ongoing national surveys, particularly the Demographic and Health Surveys, would remedy the lack of data for low- and middle-income countries. In addition, when questions about strangulation are asked, findings should be reported rather than only combined with other questions to form broader categories (e.g., severe violence). Such action is merited because of the multiple negative short- and long-term sequelae of strangulation.

Disciplines

Domestic and Intimate Partner Violence | Epidemiology

Comments

Sorenson, S. B., Joshi, M., & Sivitz, E. (2014). A systematic review of the epidemiology of nonfatal strangulation, a human rights and health concern. *American Journal of Public Health*, 104(11), e54-e61. DOI: 10.2105/AJPH.2014.302191

This article is Open Access.

A Systematic Review of the Epidemiology of Nonfatal Strangulation, a Human Rights and Health Concern

We reviewed the literature on the epidemiology of nonfatal strangulation (also, albeit incorrectly, called choking) by an intimate partner.

We searched 6 electronic databases to identify crosssectional, primary research studies from 1960 to 2014 that reported national prevalence estimates of nonfatal strangulation by an intimate partner among communityresiding adults. Of 7260 identified references, 23 articles based on 11 self-reported surveys in 9 countries met the inclusion criteria. The percentage of women who reported ever having been strangled by an intimate partner ranged from 3.0% to 9.7%; past-year prevalence ranged from 0.4% to 2.4%, with 1.0% being typical.

Although many epidemiological surveys inquire about strangulation, evidence regarding its prevalence is scarce. Modifying or adding a question to ongoing national surveys, particularly the Demographic and Health Surveys, would remedy the lack of data for low- and middle-income countries. In addition, when questions about strangulation are asked, findings should be reported rather than only combined with other questions to form broader categories (e.g., severe violence). Such action is merited because of the multiple negative short- and long-term sequelae of strangulation. (AmJPublicHealth. 2014;104:e54-e61. doi:10. 2105/AJPH.2014.302191)

Susan B. Sorenson, PhD, Manisha Joshi, PhD, and Elizabeth Sivitz, BA

INTIMATE PARTNERS HURT

one another in many ways. Few specific acts of nonfatal abuse, however, are associated with as wide of a range of health problems or are as difficult to detect as strangulation.

Strangulation is defined by reduced blood flow to or from the brain via the external compression of blood vessels in the neck. Manual strangulation (i.e., gripping the throat with one's hands) appears to be the most common method of strangulation in intimate partner violence (IPV), although ligatures (e.g., belts, scarves) are sometimes used. The application of 4 pounds of pressure is required to occlude jugular veins, and 5 to 11 pounds (roughly the pressure required to can vegetables or the recommended pressure for very light polishing of a motor vehicle) are required to occlude carotid arteries.¹ Consciousness is lost in 10 to 15 seconds, and death can occur within 3 to 5 minutes.¹

Being strangled is extremely painful,² and not being able to breathe is frightening even in controlled laboratory experiments.³ In addition to the psychological implications of such intimidation, a uniquely wide range of neurological and physical outcomes are associated with strangulation. Nonfatal intentional strangulation causes immediate symptoms (e.g., loss of consciousness, which recedes quickly; loss of sphincter control; a raspy voice, which sometimes becomes chronic), symptoms that appear a few hours later (e.g., petechiae on the face and

eyes), symptoms that appear a few days afterward (e.g., ear bleeding; bruises, the immediate lack of which decreases acknowledgment of the injury event by police and others), and sometimes mental and physical health problems (e.g., stroke) that are manifested months later. In addition, strangulation with a loss of consciousness can result in mild brain injury. Multiple strangulations are reported among one third to as many as three fourths of women in domestic violence emergency shelters.4,5

Strangulation is a relatively common cause of homicide death, particularly for women. We compiled data available through the World Health Organization⁶ to document the risk of homicide by asphyxiation among women around the globe and to illustrate gender differences in the risk of homicide by asphyxiation. As shown in Figure 1, rates vary widely, and many countries, particularly low-income countries, report no cases or have no data. Figure 2 documents that asphyxiation accounts for a higher percentage of homicides of women than of men. These mortality data are, as will be seen, paralleled by self-reported data. Moreover, as was found in a recent systematic review of intimate partner homicide in 66 countries. 6 times as many homicides of women (vs men) are by an intimate partner.⁷ Unfortunately, most mortality data, regardless of country, do not routinely include both means of death and the victim-suspect relationship.

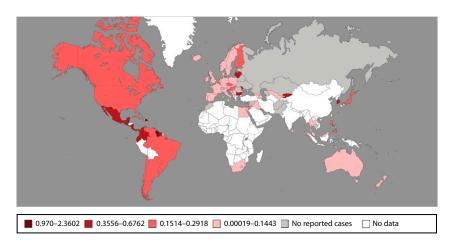
The unique nature of and the wide-ranging health outcomes following strangulation are broadly acknowledged. Such acknowledgement has extended to policy in some locales. For example, as of May 2012, approximately 30 US states had enacted separate statutes regarding strangulation.⁸ The federal government's funding of the recently established National Strangulation Training Institute⁹ is further evidence of the growing acknowledgment of the importance of strangulation in IPV.

We conducted the present systematic review to estimate the scope of nonfatal strangulation in intimate relationships, to describe key findings, and to offer suggestions for future research.

METHODS

We undertook a systematic review of the published Englishlanguage, peer-reviewed literature in accordance with Preferred Reporting Items for Systematic Reviews and Meta-Analyses (PRISMA) guidelines¹⁰ to identify research that reported the prevalence of strangulation victimization by an intimate partner. We chose to draw a rather tight boundary in service of methodological clarity and, as such, limited ourselves to crosssectional studies with national probability samples of communityresiding adults. By doing so, our review focused on populations of broad interest that were subject to some type of governance structure that had the authority to intervene.

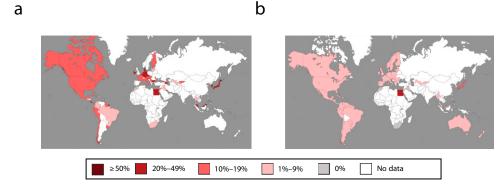
We searched the electronic databases of PubMed, ISI Science



Note. Rates shown are the average of up to five of the most recent years of data available for each country. Data were obtained from the World Health Organization's Detailed Mortality Database. Mortality, *ICD 10*. Available at: http://www.who.int/healthinfo/statistics/mortality_rawdata/en/index.html. Accessed February 14, 2013.

FIGURE 1—Homicide by asphyxiation, per 100 000 women aged \geq 15 years old.

Citation Index, PsycInfo, Social Service Abstracts, Sociological Abstracts, and the (US) National Criminal Justice Research Service for publications from 1960 to June 30, 2014, that contained the following words anywhere in the text: strangulation and domestic violence; strangle and domestic violence; strangle and domestic violence; choke and domestic violence; choked and domestic violence; and choking and domestic violence. The search strategy was repeated, substituting the term "intimate partner violence" for "domestic violence" and again substituting "dating violence" for "domestic violence." A final search was conducted using the term "Conflict Tactics Scale" (CTS) by itself. The CTS, purportedly the most widely used instrument to assess IPV,¹¹ added a question about "choking" perpetration in its 1985 revision¹² and was modified by some researchers to assess victimization. When the option was available in a database, case studies, commentaries, and other such publications were excluded. Many article indexes have a search field option of "anywhere" that searches specific fields (e.g., article title, abstract) rather than the entire text. Previous research has documented incomplete index terms for research on injury prevention and safety



Note. Rates shown are the average of up to five of the most recent years of data available for each country. Data were obtained from the World Health Organization's Detailed Mortality Database. Mortality, *ICD 10*. Available at: http://www.who.int/healthinfo/statistics/mortality_rawdata/en/index.html. Accessed February 14, 2013.

FIGURE 2—Percentage of homicides by asphyxiation among those aged \geq 15 years old by (a) women and (b) men: Systematic Review of the Epidemiology of Nonfatal Strangulation, 1960–2014.

promotion¹³; therefore, we used text word searches when that option was available. Although cumbersome to conduct and yielding a substantial percentage of irrelevant articles, serial text word searches are the most comprehensive and "... are recognised as the search method with the greatest sensitivity."^{13(p26)}

As shown in Figure 3, the 3590 unduplicated articles were screened to exclude those not about adults or not relevant to an epidemiological review. The resulting 1416 articles were considered potentially relevant, and after a copy of each was obtained, a full text search for "chok" and "strang" of all articles was performed. We eliminated those that did not meet the design and sampling criteria. We reviewed the measurement of strangulation in the remaining articles, and 160 were removed from consideration. Although many studies used the CTS, which has a separate question about "choked," about one third (35.0%; n = 56) did not report the prevalence of choking or combined it with other questions (e.g., "beat up") to create a "severe violence" category when analyzing the data. Another one third (33.8%; n =54) of the nationally representative sample studies used questions that were written in a manner that precluded estimates of strangulation prevalence. For example, a study in Greece asked about "Punched, cut, burnt, tried to strangle, used a weapon,"14 a US survey asked about, "choked or tried to drown,"15 and studies in the Democratic Republic of Congo, Kenya, Liberia, Mali, and Zimbabwe¹⁶ and other studies using the Demographic and Health Survey (DHS) domestic violence module asked about "choked or burnt" in the same question. We removed other articles from consideration that (1)

Identification

5142 articles identified through library searches using domestic violence, intimate partner violence, dating violence, Conflict Tactics Scale, strangle, strangled, strangulation, choke, choked

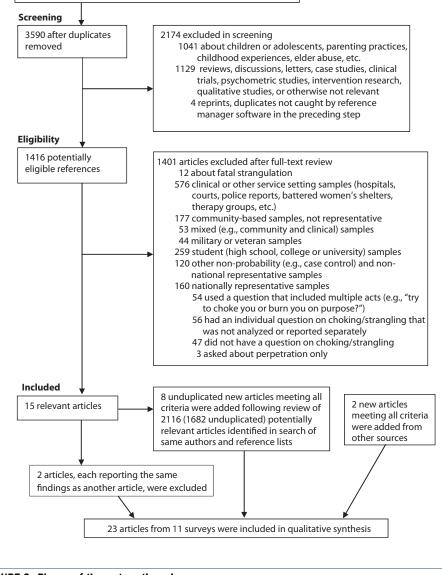


FIGURE 3—Phases of the systematic review.

were based on studies that did not contain a question about strangulation (the search on "strang" identified articles containing the words "stranger" and "estrangement"), and (2) reported perpetration only. When these articles were excluded, 15 articles remained.¹⁷⁻³¹ We next examined the references cited in the 15 articles, and using the ISI Web of Knowledge, identified 2116 (1682 unduplicated) other potentially relevant articles. The references cited search yielded 581 articles and 2 unduplicated new articles, the author name search yielded 1060 articles and 5 new articles, and the cited by search yielded 475 articles and 1 unduplicated new article.^{32–39} Finally, we added 2 publications from other sources, a 2011 report by the US Centers for Disease Control and Prevention⁴⁰ and a study that was published while we conducted the searches but that was not identified through the search process.³⁸ Three articles appeared to report the same data for strangulation^{26,29,30}; we included the one that was published first.²⁹

The resulting 23 articles, which were based on 11 cross-sectional nationally representative surveys of community-residing adults, constituted the focus of our review.^{17-25,27-29,31-41} We reviewed the fundamental methodological characteristics of each article (e.g., data collection method, response rate, the context in which the questions were asked, the questions themselves) in detail; we noted the patterns and tabled the information along with the prevalence rates. For the few articles that did not report key methodological information, we reviewed the technical reports or other publications to which the reader was referred and, absent that, contacted the study authors. An author of each such study responded, and author-obtained information was noted in the table.

Meta-analysis of observational studies has become commonplace despite the acknowledged limits of applying to observational studies a technique that is intended for summarizing the effect size in randomized control trials. We took a conservative approach and did not conduct a meta-analysis because the data were quite sparse (geographically adjacent extrapolations were not possible with the existing studies). In addition, the few countries that had comparable data (11 reported past-year estimates) were not a random sample of countries; thus, the population to which the meta-estimate could be generalized was unclear. In addition, although a lower bound N for valid meta-analyses has

not been established, statistical analysis on an N of 11 is generally ill-advised. Moreover, none of the studies reported SDs for their prevalence estimates, which precluded weight estimation. Likewise, estimates of publication bias specific to nonfatal strangulation were not possible and perhaps were not appropriate because all of the reviewed studies were about much broader topics; none of the reviewed studies were solely about strangulation. To place reasonable confidence in analyses such as these, additional point estimates are needed, and fortunately might be possible because of ongoing programmatic surveys.

RESULTS

The 23 articles meeting inclusion criteria were based on 11 surveys of 75 875 individuals (64.6% of whom were women) in 9 countries. Regions represented included the Americas (3 countries), Eastern Mediterranean (1), Europe (4), and Western Pacific (1). Eight of the 23 articles were published in or since 2010; 7 of the 11 studies were based on data collected a decade or more ago.

The quality of the studies was high in that, consistent with quality indicators used in a previous systematic review,⁴² each had clear study aims, an adequate sample size, a representative sample, clear inclusion criteria, a valid measure of strangulation, an acceptable response rate, and appropriate data analysis. A notable shortcoming, however, was that none of the studies reported SDs or confidence intervals for their prevalence estimates. Table 1 lists the key methodological features and the findings of each survey.

Data were collected via multiple methods: telephone (n = 4), mailed

questionnaire (n = 3), in-person interview (n=3), and computerassisted self-interview (n = 1). Response and completion rates were consistent with other surveys that used the same data collection methods, although the obtained return rates for the mailed questionnaires were higher than usual. Six of the surveys were specifically about violence or violence against women; the remaining 5 asked questions about strangulation in the context of crime, safety, household relationship dynamics, alcohol use, and a general social survey. Victimization of women was the most common area of inquiry, although some surveys included men, and some asked about perpetration. (Heterosexual pairings were largely assumed; some studies excluded same-sex couples from analysis.) Surveys typically asked a single question about "choking."

Past-year strangulation victimization rates ranged from 0.4% to 2.4% for women (mean = 1.1%; median = 0.9%; Figure 4). Lifetime victimization rates ranged from 3.0% to 9.7% (mean = 5.7%; median = 5.5%). The 4 studies that assessed past-year victimization of men^{29,31,40,41} found that women were 2 to 4 times as likely as men to report having been strangled by an intimate partner; the lifetime discrepancy increased to 4- to 11-fold.^{38,40,41}

Several publications based on Canadian surveys reported bivariate data identifying differential risk by multiple other demographic characteristics. Among women, 5-year strangulation victimization was higher if they were cohabiting $(0.8\% \text{ vs } 0.3\%, \text{ if married}),^{34,35}$ in a step-family (1.5% vs 0.5%,if biological family),¹⁹ disabled $(0.6\% \text{ vs } 0.3\%, \text{ if nondisabled}),^{20}$ a renter (0.7% vs 0.3%, if homeowner),¹⁹ or lived outside of Quebec $(0.4\% \text{ vs } 0.3\%, \text{ if in Quebec}).^{32}$ Five-year victimization rates were higher for aboriginal women (2.2% vs 0.3%, if nonaboriginal)³³ and for aboriginal men (1.0% vs 0.1%, if nonaboriginal).³⁶

The prevalence of strangulation appeared to decrease in Canada, the only country with multiple cross-sectional surveys that measured strangulation. Five-year victimization rates for women who lived with, but were not married to, a partner were 1.7% in 1993, 0.8% in 1999, and 0.7% in 2004.³⁵ Rates for married women showed a similar downward trend during the same years (0.7%, 0.3%, and 0.2%, respectively).35 Fivevear rates also decreased for non-Aboriginal women (0.3% in 1999 and 0.2% in 2004), but increased for Aboriginal women (2.2% in 1999 and 3.9% in 2004).²¹

As could be expected, strangulation was substantially higher among ever (vs never) abused women in the general population.^{17,39} Of the 8461 women who participated in the 1993 administration of the Canadian survey, 260 were classified as victims of nonsystematic abuse and 114 were classified as victims of systematic abuse. Compared with a lifetime prevalence of 1.0% overall, 10.3% of the nonsystematic abuse victims and 50.7% of the systematic abuse victims reported having been strangled by an intimate partner.³⁹ In addition, the prevalence of strangulation was higher among women if their partner had abused them during pregnancy (28.7% vs 15.2%, if not abused during pregnancy).²²

DISCUSSION

Substantial percentages of women around the globe report being physically assaulted by an intimate male partner at some point in their lives.^{43,44} These numbers have, in some quarters, lost their impact, despite the life, health, economic, and other costs to individuals and societies. Gruskin et al. asserted that "attention to human rights can be a way to enhance the value and effects of health work."45(p453) A focus on specific acts, such as strangulation and acid burnings, as well as parallels to other rights violations (e.g., water boarding) may help convey to policymakers and others the risk to and terror experienced by those being abused.

Nonfatal strangulation might well be the domestic violence equivalent of water boarding. Water boarding, which involves water being poured into the mouth and nasal passages of an immobilized captive to simulate drowning, is widely considered to constitute torture. (One US-based study of IPV, perhaps acknowledging the psychological similarity, asked about "choked or tried to drown."12) Both leave few marks immediately afterward, both can result in the loss of consciousness, both are used to assert the actor's dominance and authority over the life of the other, both create intense fear and potentially result in death, and both can be used repeatedly, often with impunity.

In this first, to our knowledge, systematic review of the epidemiology of strangulation, we found that women are more likely than men to report that they were strangled by an intimate partner. This finding is consistent with a meta-analytical review of gender differences in physically aggressive acts against a heterosexual partner, which concluded "... 'choke or strangle' is very clearly a male act, whether based on self- or partner reports."46(p327) Strangulation by an intimate partner is more common among those who

month Engle and Fancth-spreining 2-15 Tenhone interviewing 1313 women mit was unter or spratering mit was unter or spratering 15-59 1000000000000000000000000000000000000	Location and Data Collection Year	Author	Survey Name or Topic	Sampling Strategy	Sample	Age, Years	Data Collection Method	Response Rate, %	No.	Operational Definition	Prevalence, %
Image: Solution constraints Mage: Constraints S. Completion 2.20; Image: Solution constraints manual constraints Security constraints Security constraints 2.20; Image: Solution constraints manual constraints Security constraints Security constraints 2.20; Image: Solution constraints Manual constraints Security constraints 3.23 453 worten 2.455 Image: Solution constraints Manual constraints Manual constraints 7.03 455 worten 2.455 Image: Solution constraints Manual constraints Manual constraints 7.03 455 worten 2.455 Image: Solution constraints Manual constraints Manual constraints 7.03 455 worten 2.455 Image: Solution constraints Manual constraints Solution for manual constraints 2.55 1.54 1.66 2.50 1.66 1.63 <t< td=""><td>Canada, 1999</td><td>Romans et al.²⁸</td><td>General Social Survey</td><td>Random digit dial</td><td>English- and French-speaking adutts who had contact with a current or ex-partner in the past 5 y</td><td>≥ 15</td><td>Telephone interview</td><td>81.3</td><td>17 005; 9178 women</td><td>Choked</td><td>5 yrs: 1.8</td></t<>	Canada, 1999	Romans et al. ²⁸	General Social Survey	Random digit dial	English- and French-speaking adutts who had contact with a current or ex-partner in the past 5 y	≥ 15	Telephone interview	81.3	17 005; 9178 women	Choked	5 yrs: 1.8
Indegrate Stematic struption Transity of the second construmt control Second construct control Second conticontic	England, 2008	Khalifeh et al. ⁴¹	British Crime Survey	Not specified; partially clustered per technical report	Persons living in private residential households in England	16-59	Computer-assisted self-interviewing	76.8 completion rate among eligibles	21 226; 11 503 women	Choked or tried to strangle	Lifetime: 5.5 Past-year: 0.4
Table of final Streep Reported Reported Reson intension Not reported Sef women 6 frousebloid representation: representation: by number of model in procession Sef women Sef women 0.1 Phaniss straffici clusts manuscut in procession Sef women Sef women 0.1 Phaniss straffici clusts Monen in lower over partnered 20-55 Mailel questionate Sef women Sef women 0.1 Monen support Monen support Monen support 20-55 Mailel questionate Sef women Sef women 0.1 Monen support Monen support Monen who were over partnered 20-55 Mailel questionate Sef women 2143 women 0.1 Monen support Monen who 15-64 Inhome inperson Sef women 2143 women 0.1 Mone support Monen who 15-64 Inhome inperson Sef women 2143 women 0.1 Mone support Monen who 15-64 Inhome inperson Sef women 243 S1 women 0.1 Mone support Mone support Sef women 26,55	Finland, 1997	Heiskanen and Piispa ³⁷	Women's Safety Survey 1997	Systematic sample from national population register	Finnish- and Swedish-speaking women drawn from Central Population Register	18-74	Mailed questionnaire	70.3	4955 women	Strangling or attempts at strangling	Lifetime: 3.0 Past-year: 0.9
61 National colores agints National rations National colores agints National rations Solution regists Solution regists <t< td=""><td>Mexico, 2003</td><td>Frias and Angel²³</td><td></td><td>Nationally representative; probabilistic stratified cluster per author</td><td>Women in lowest one third SES</td><td>≥15</td><td>In-person interview conducted in private by trained women interviewers</td><td>Not reported; 98 per author</td><td>5567 women</td><td>Tried to suffocate or choke</td><td>Past year: 1.51</td></t<>	Mexico, 2003	Frias and Angel ²³		Nationally representative; probabilistic stratified cluster per author	Women in lowest one third SES	≥15	In-person interview conducted in private by trained women interviewers	Not reported; 98 per author	5567 women	Tried to suffocate or choke	Past year: 1.51
05 Haj-Yahia and aurea of Statistics Mutstage, starmatic random Ever-married women who responded to all variables 15-64 Inhome inperson 98.0 350 women 250 women 260 women	Norway: not specified; Nov 2003-Jan 2004 per technical report	Nerøien and Schei ²⁷	Violence against women survey		Women who were ever partnered	20-55	Mailed questionnaire	63.3	2143 women	Strangling	Lifetime: 5.9 Past-year: 0.5
Kin et al.35Suo, of effects of o effects of voience againstCartified random digt dialWomen20; mean =4.2.2Telehone interview and per author,Not reported, and per author,1079 womenvoience againstdigt dial20; mean =4.2.8Mailed questionarieMailed questionarie1079 womenvoience againstdigt dial18-65-yold women and men18-65, mean =4.2.8Mailed questionarie49.6243, 251 womenKrant ²⁸ to and peretrationrandom digt dial18-65-yold women and men18-65, mean =4.2.8Mailed questionarie49.6243, 251 womenKrant ²⁸ to and peretrationrandom digt dialReven-married, 18.10.30-yold18-30Telephone interview76.0 completion271, 125 womenVoienceStudy on datingPandom digt dialNewen-married, 18.10.30-yold18-30Telephone interview76.0 completion271, 125 womenHenderson ³¹ voienceadults, who had dated >218-30Telephone interview76.0 completion271, 125 womenHenderson ³¹ voiencemot adults243, 251Telephone interview76.0 completion271, 125 womenKantstoreadults, who had dated >218-30Telephone interview76.0 completion271, 125 womenHenderson ³¹ voiencemot adults243, 251Telephone interview76.0 completion271, 125 womenHenderson ³² storeadults, who had dated >218-3018-30Telephone interview76.0 completion271, 125 women<	Palestine, ^a Dec 2005- Jan 2006		Palestinian Central Bureau of Statistics' Family Violence Survey	Multistage, systematic random	Ever-married women who responded to all variables of interest	15-64	In-home in-person interview	98.0	3500 women	Strangled or attempted to strangle you	Past-year: 2.0
Lövestad and Kantz ³⁸ Lövestad and o and perpetration and manional18-65-yold women and men18-65-yold women49.6424; 251 womenKantz ³⁸ to and perpetration of intimate partnerto and perpetration and mationalintimate partner49.6424; 251 womenOf intimate partnerfrom national violencepopulation registerNaek-mariled, 18- to 30-yold18-3018-3076.0 completion271; 125 womenStets andSudy on datingRandom digt dialNewt-mariled, 18- to 30-yold18-3018-3076.0 completion271; 125 womenStets andSudy on datingRandom digt dialNewt-mariled, 18- to 30-yold18-3018-3076.0 completion271; 125 womenStets andViolenceadults, who had dated ≥ 2 months in the past year18-3018-3076.0 completion271; 125 womenStets andSudy on datingAnd ball ballsame person18-3018-3018-3018-301599 completionSchafter et al. ^{23b} SupplementMultistage areaMarinel or conbiliting dult $\geq 18, median = 42$ Inhome interview85 completion1599 couples:Adults, whoBack andMationaloposite-sex couples18-3018-3018-301599 womenAdults, states)HistorisAdultsAdultsAdults218, interview1599 womenAdultsAdultsAdultsAdultsAdultsAdults1599 womenAdultsAdultsAdultsAdultsAdults1690	South Korea, Oct 1999-Mar 2000	Kim et al. ²⁵	Study of effects of violence against women	Stratified random digit dial		≥ 20; mean = 42.2	Telephone interview	Not reported, and per author, not recorded	1079 women	Choked me	Past year: 0.7
Stets andStudy on datingRandom digit dialNever-married, 18- to 30-yold18-30Telephone interview76.0 completion271; 125 womenHenderson ³¹ violenceadults, who had dated ≥ 2 months in the past yearrate among eligibles271; 125 womenHenderson ³¹ violenceadults, who had dated ≥ 2 months in the past yearrate among eligibles271; 125 womenRephone interviewadults, who had dated ≥ 2 months in the past yearrate among eligibles271; 125 womenRephone interviewadults, who had dated ≥ 2 months in the past yearrate among eligibles271; 125 womenSchafer et al. ^{29b} SupplementMultistage areaMarried or cohabiting adult ≥ 18 ; median = 42In-home in-person85 completion1599 couples;Nationaloversample ofAlcohol SurveyBlack andAlcohol SurveyHistorikwrate among eligibles1599 women(48 US states)HistoriksHistoriksAlcohol SurveyHistoriksAlcohol Survey1599 women	Sweden, Jan 2009	Lövestad and Krantz ³⁸	Study of exposure to and perpetration of intimate partner violence	Random; simple random drawn from national population register		18-65; mean = 42.8		49.6	424; 251 women		Lifetime: 4.4 Past-year: 1.2
Schafer et al. ^{29.b} Supplement Multistage area Married or cohabiting adult ≥ 18; median = 42 In-home in-person 85 completion 1599 couples; to the ninth probability with opposite-sex couples interview rate among eligibles 1599 women National oversample of Alcohol Survey Blacks and (48. US states) Histornics	United States, Oct-Dec 1989	Stets and Henderson ³¹	Study on dating violence	Random digit dial	Never-married, 18- to 30 -y-old adults, who had dated ≥ 2 months in the past year and had ≥ 6 dates with same person	18-30	Telephone interview	76.0 completion rate among eligibles	271; 125 women		Past-year: 2.4
	United States, Apr 1995–Mar 1996	Schafer et al. ^{29,b}	S	Multistage area probability with oversample of Blacks and Hispanics		≥ 18; median = 42	In-home in-person interview	85 completion rate among eligibles	1599 couples; 1599 women	Choked	Past-year: 0.6

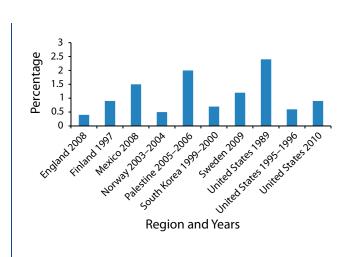


FIGURE 4-Strangulation by an intimate partner, 1-year prevalence, women (%).

are structurally or socially vulnerable. Minority group members, disabled persons, renters, and persons who were cohabiting-as well as women-report higher rates of strangulation. In addition, as could be expected, community-residing women with a history of abuse by an intimate partner report higher rates of strangulation. As noted previously, although patterns of social differential and time trends are generally consistent, the lack of confidence intervals for the prevalence estimates preclude assessment of the statistical difference of the findings.

Strangulation does not require access to a particular weapon, and its use is not restricted to a specific geographic region. Research from North America and Europe predominated in our review; estimates were missing for most other regions of the world, particularly low- and middle-income countries. This fundamental gap needs to be addressed because these countries report higher rates of IPV; are more likely to experience political violence, which is associated with increased risk of IPV⁴⁷; and have fewer resources

by which to address the problem than do high-income countries.

Study Limitations

We relied on the accuracy of the search mechanisms that were available in the electronic databases we utilized. The degree to which they were incomplete affected our ability to identify all available articles. In addition, despite indicating that a user could search the text of an individual article electronically, some electronic full text word searches were compromised because some article retrieval mechanisms appeared not to do so. We avoided using such retrieval mechanisms, and when necessary to use them, visually inspected the retrieved articles, which increased the risk of human error. We acknowledge that we might have inadvertently overlooked an article that met criteria in this labor-intensive process, although we endeavored to be as thorough as possible.

Our review was subject to the limitations of the studies themselves, individually and as a group; differences in definition, data collection method, the lack of

confidence intervals, etc., precluded direct comparisons across time and locale. In addition, in strangulation research, the usual problems associated with selfreport are compounded by the possible influence of retrograde amnesia resulting from strangulation; thus, the obtained estimates might be underestimates.

Recommendations for Future Research

It is important for surveys about violence against women to have a separate question about strangulation and to report the findings. In several studies, questions were asked or the data were analyzed in a manner that precluded the calculation of the prevalence of strangulation. Of particular note is the DHS, which asks respondents whether they were "choked or burnt." Although not the only survey to ask a double-barreled question, DHS is among the few ongoing surveys in developing countries to include a module about the experience of IPV. DHS has a remarkable reach,⁴⁸ and the use of a separate question would provide information about strangulation in world regions, notably Africa and Southeast Asia, for which estimates currently are lacking. Likewise, many studies used or were patterned after the CTS, which asks a separate question about choking. Nonetheless, most of these studies combined it with other questions (e.g., kicked or hit, threatened with a gun or knife) to form a "severe violence" category when the data were analyzed. Such questions and analyses are reasonable from the perspective of trying to assess experiences that could have dire consequences, but these questions cannot be used to estimate the prevalence of strangulation, which is a unique form of violence.

9086 women 16 507; completion rate among eligibles 27.5-33.6; 81.3 Telephone interview ^aIn November 2012, Palestine was granted nonmember observer state status by the United Nations, which implies that many acknowledge it as a governmental entity. ^{Pr}o ensure comparability of estimates, study findings were used to construct a prevalence estimate based on victim-only reports. ≥ 18 ŗ Voninstitutionalized English-Spanish-speaking adults Random digit dial Partner and Sexual Vational Intimate **/iolence Survey** Black et al.⁴⁰ SES = socioeconomic status. Jan-Dec 2010 **Jnited States**

TABLE 1–Continued

Past-year: 0.9 Lifetime: 9.7

by choking or ried to hurt

suffocating

Vote.

Although clearly not the same phenomenon, strangulation often is referred to as choking (i.e., when a foreign object becomes lodged in the trachea and blocks airflow) by victims, practitioners, and researchers alike. In other research, we found that abused women use "choked" when referring to an incident in which the partner used his hands to strangle her and "strangled" when he used a ligature.⁵ Thus, questions that ask about having been "choked or strangled" might yield a more complete and accurate assessment of the phenomenon. Behaviorally specific questions (e.g., "Tried to choke you or placed his arms around your neck in an attempt to harm you?"49(p648)) might reduce subjective interpretations by respondents and enhance comparability of estimates across sites. Including ligature-related behaviors in a survey question might result in more complete estimates of strangulation. Furthermore, asking more than 1 question would allow for differentiation between types of strangulation.

Research on fatalities also would advance our understanding of the use of strangulation. A review of asphyxiation homicides of 59 women in Norway and Denmark documented that a majority of the women were manually strangled and then strangled with a ligature during the fatal incident.⁵⁰ Case files of 106 men who murdered a female intimate in England, Wales, or Scotland indicated that 29% of the women died as a direct result of the strangulation, and another 8% were strangled during the assault, but died of another cause.⁵¹ Thus, external cause-ofdeath numbers do not necessarily reflect the nature or scope of the use of strangulation in homicide.

In addition, few nations have crime or other databases that

document both the method of death and the victim-perpetrator relationship, so individual research studies are necessary to understand the nature and scope of such mortality. A large casecontrol study in the United States found previous strangulation to be a substantial and unique predictor of attempted and completed homicide of women by a male intimate partner,52 the most common assailant in the homicide of women in South Africa, the United States, selected European countries, and elsewhere.⁵³⁻⁵⁵ However, when the perpetrator's access to a gun and other firearm-related variables were taken into consideration, strangulation was no longer related to the risk of intimate partner homicide.⁵⁶ Such findings might be most relevant to the United States, where civilian handgun ownership is high. Strangulation, by contrast, does not require access to a particular weapon, and as seen in our review, was not restricted to

a specific geographic region.

Perpetration of strangulation might be important to study, but we would encourage researchers to give priority to victimization surveys. Perpetration of violence is routinely underreported in selfreport surveys; therefore, if limited resources are to be invested, studying victimization is likely to yield more complete data.

Conclusions

Although limited to a few national surveys and to particular regions and countries, the current body of knowledge suggests that strangulation in IPV is sufficiently common to warrant the attention of researchers and practitioners. To better understand the global epidemiology of strangulation, more work is needed to assess the magnitude, risk factors for victimization and perpetration, mechanisms, and consequences of strangulation across gender and within understudied communities (e.g., racial and ethnic minorities, same-sex couples), and regions within countries. Doing so will highlight priority groups for policy, programs, and clinical intervention, and help identify possible impediments to such interventions. Finally, when possible, using ongoing surveys, such as the DHS, to ask about strangulation can help highlight serious forms of IPV from a human rights and public health perspective.

About the Authors

Susan B. Sorenson is with the School of Social Policy and Practice and the Center for Public Health Initiatives at the University of Pennsylvania, Philadelphia. Manisha Joshi is with the School of Social Work at the University of South Florida, Tampa. At the University of South Florida, Tampa. Elizabeth Sivitz was a student at the School of Arts and Sciences at the University of Pennsylvania.

Correspondence should be sent to Susan B. Sorenson, University of Pennsylvania, 3815 Walnut Street, Philadelphia, PA 19104 (e-mail: sorenson@sp2.upenn.edu). Reprints can be ordered at http://www.ajph. org by clicking the "Reprints" link.

This article was accepted July 5, 2014.

Contributors

S. B. Sorenson conceptualized the study, conducted the preliminary and final searches, reviewed abstracts and articles, and wrote the article. M. Joshi conducted the searches, reviewed abstracts and articles, and edited the article. E. Sivitz conducted preliminary searches, reviewed abstracts and articles, created the maps, and edited the article.

Acknowledgments

We thank the Evelyn Jacobs Ortner Center on Family Violence at the University of Pennsylvania for support of this work.

Human Participant Protection

The research was deemed exempt from institutional review board review because there was no direct human participation in the study.

References

1. Harle L, PathologyOutlines.com, Inc. Forensics. Asphyxia. 2012. Available at: http://www.pathologyoutlines.com/ topic/forensicsasphyxia.html. Accessed March 15, 2013.

2. Turkel A. "And then he choked me": understanding and investigating strangulation. *Fam Intimate Partner Violence Q.* 2010;2(4):339–344.

 Banzett RB, Lansing RW, Evans KC, Shea SA. Stimulus-response characteristics of CO2-induced air hunger in normal subjects. *Respir Physiol.* 1996;103(1): 19–31.

4. Wilbur L, Higley M, Hatfield J, et al. Survey results of women who have been strangled while in an abusive relationship. *J Emerg Med.* 2001;21(3):297–302.

5. Joshi M, Thomas KA, Sorenson SB. "I didn't know I could turn colors": health problems and health care experiences reported by women who were strangled by an intimate partner. *Soc Work Health Care.* 2012;51(9):798–814.

6. World Health Organization. Detailed Mortality Database. Mortality, ICD 10. Available at: http://www.whoint/healthinfo/ statistics/mortality_rawdata/en/index. html. Accessed February 14, 2013.

7. Stöckl H, Devries K, Rotstein A, et al. The global prevalence of intimate partner homicide: a systematic review. *Lancet.* 2013;382(9895):859–865.

 Associated Press. States cracking down on strangulation attempts. USA Today. 2012. Available at: http:// usatoday30.usatoday.com/news/nation/ story/2012-05-13/strangulation-crackdownlaw/54935268/1. Accessed October 3, 2013.

9. Training Institute on Strangulation Prevention. Available at: http://www. strangulationtraininginstitute.com. Accessed November 21, 2013.

 Moher D, Liberati A, Tetzlaff J, Altman DG. PRISMA Group. Preferred reporting items for systematic reviews and meta-analyses: the PRISMA statement. *PLoS Med.* 2009;6(7):e1000097.

11. Lawrence DW. Controlled search term vocabularies for finding articles relevant to injury prevention and safety promotion. *Inj Prev.* 2011;17(4):260–265.

12. Straus MA. Blaming the messenger for the bad news about partner violence by women: the methodological, theoretical, and value basis of the purported invalidity of the Conflict Tactics Scales. *Behav Sci Law.* 2012;30(5): 538–556.

13. Straus MA. The Conflict Tactics Scales and its critics: evaluation and new data on validity and reliability. In: Straus MA, Gelles RJ, eds. *Physical Violence in American Families: Risk Factors and Adaptations to Violence in 8,145 Families.* New Brunswick, NJ: Transaction Publishers; 1990:49–73.

14. Papadakaki M, Tzamalouka GS, Chatzifotiou S, Chliaoutakis J. Seeking for risk factors of intimate partner violence (IPV) in a Greek national sample: the role of self-esteem. *J Interpers Violence*. 2009; 24(5):732–750.

15. Tjaden P, Thoennes N. Prevalence and consequences of male-to-female and female-to-male intimate partner violence as measured by the National Violence Against Women Survey. *Violence Against Women*. 2000;6(2):142–161.

16. Gómez AM, Speizer IS. Communitylevel intimate partner violence and the circumstances of first sex among young women from five African countries. *Reprod Health.* 2010;7:11.

17. Barrett BJ, St. Pierre M. Variations in women's help seeking in response to intimate partner violence: findings from a Canadian population-based study. *Violence Against Women*. 2011;17(1):47–70.

18. Brownridge DA. Male partner violence against women in stepfamilies: an analysis of risk and explanations in the Canadian milieu. *Violence Vict.* 2004; 19(1):17–36.

19. Brownridge DA. Violence against women in renter versus owner-occupied housing: is homeownership a panacea? *Women's Health Urban Life*. 2005;4(1): 45–62.

20. Brownridge DA. Partner violence against women with disabilities: prevalence, risk, and explanations. *Violence Against Women*. 2006;12(9):805–822.

21. Brownridge DA. Understanding the elevated risk of partner violence against Aboriginal women: a comparison of two nationally representative surveys of Canada. *J Fam Violence*. 2008;23(5):353–367.

22. Brownridge DA, Taillieu TL, Tyler KA, Tiware A, Chan KL, Santos SC. Pregnancy and intimate partner violence: risk factors, severity, and health effects. *Violence Against Women*. 2011;17(7): 858–881.

23. Frías SM, Angel RJ. Beyond borders: comparative quantitative research on partner violence in the United States and Mexico. *Violence Against Women.* 2012; 18(1):5–29.

24. Haj-Yahia MM, Clark CJ. Intimate partner violence in the occupied Palestinian territory: prevalence and risk factors. *J Fam Violence*. 2013;28(8):797–809.

25. Kim J, Park S, Emery CR. The incidence and impact of family violence on mental health among South Korean women: results of a national survey. *J Family Violence*. 2009;24(3):193–202.

26. McDonald R, Jouriles EN, Ramisetty-Mikler S, Caetano R, Green CE. Estimating the number of American children living in partner-violent families. *J Fam Psychol.* 2006;20(1):137–142. 27. Nerøien AI, Schei B. Partner violence and health: results from the first national study on violence against women in Norway. *Scand J Public Health*. 2008;36(2):161–168.

28. Romans S, Forte T, Cohen MM, Du Mont J, Hyman I. Who is most at risk for intimate partner violence? A Canadian population-based study. *J Interpers Violence*. 2007;22(12):1495–1514.

29. Schafer J, Caetano R, Clark CL. Rates of intimate partner violence in the United States. *Am J Public Health.* 1998;88(11): 1702–1704.

 Schafer J, Caetano R, Clark CL. Agreement about violence in US couples. *J Interpers Violence*. 2002;17(4):457– 470.

 Stets JE, Henderson DA. Contextual factors surrounding conflict resolution while dating: results from a national study. *Fam Relat.* 1991;40(1):29–36.

32. Brownridge DA. Cultural variation in male partner violence against women: a comparison of Québec with the rest of Canada. *Violence Against Women*. 2002; 8(1):87–115.

 Brownridge DA. Male partner violence against Aboriginal women in Canada: an empirical analysis. J Interpers Violence. 2003;18(1):65–83.

 Brownridge DA. Understanding women's heightened risk of violence in common-law unions: revisiting the selection and relationship hypotheses. *Violence Against Women.* 2004;10(6):626–651.

35. Brownridge DA. The elevated risk for violence against cohabiting women: a comparison of three nationally representative surveys of Canada. *Violence Against Women.* 2008;14(7):809–832.

36. Brownridge DA. Intimate partner violence against Aboriginal men in Canada. *Aust N Z J Criminol.* 2010;43(2):223–237.

37. Heiskanen M, Piispa M. Faith, hope, battering: a survey of men's violence against women in Finland. Helsinki: Statistics Finland; 1998. Available at: http:// www.unece.org/fileadmin/DAM/stats/ gender/vaw/surveys/Finland/FIN_VAW_ Publication.pdf. Accessed February 27, 2013.

38. Lövestad S, Krantz G. Men's and women's exposure and perpetration of partner violence: an epidemiological study from Sweden. *BMC Public Health.* 2012;12:945.

39. Macmillan R, Gartner R. When she brings home the bacon: labor-force participation and the risk of spousal violence against women. *J Marriage Fam.* 1999; 61(4):947–958.

 Black MC, Basile KC, Breiding MJ, et al. The National Intimate Partner and Sexual Violence Survey (NISVS): 2010 summary report. Atlanta, GA: National Center for Injury Prevention and Control, Centers for Disease Control and Prevention; 2011. Available at: http://www. cdc.gov/violenceprevention/pdf/nisvs_ report2010-a.pdf. Accessed December 15, 2011.

41. Khalifeh H, Hargreaves J, Howard LM, Birdthistle I. Intimate partner violence and socioeconomic deprivation in England: findings from a national cross-sectional survey. *Am J Public Health.* 2013;103 (3):462–472.

42. Fisher J, Cabral de Mello M, Patel V, et al. Prevalence and determinants of common perinatal mental disorders in women in low- and lower-middle-income countries: a systematic review. *Bull World Health Organ.* 2012;90(2):139G–149G.

43. World Health Organization. Global and regional estimates of violence against women: prevalence and health effects of intimate partner violence and nonpartner sexual violence. Geneva: WHO Press; 2013. Available at: http://apps.who. int/iris/bitstream/10665/85239/1/ 9789241564625_eng.pdf. Accessed June 22, 2013.

44. Devries KM, Mak JYT, García-Moreno C, et al. The global prevalence of intimate partner violence against women. *Science.* 2013;340(6140):1527–1528.

45. Gruskin S, Mills EJ, Tarantola D. History, principles, and practice of health and human rights. *Lancet* 2007;370(9585): 449–455.

46. Archer J. Sex differences in physically aggressive acts between heterosexual partners: a meta-analytic review. *Psychol Bull.* 2000;126(5):651–680.

47. Clark CJ, Everson-Rose SA, Suglia SF, Broush R, Alonso A, Haj-Yahia MM. Association between exposure to political violence and intimate-partner violence in the occupied Palestinian territory: a cross-sectional study. *Lancet.* 2010; 375(9711):310–316.

48. Short Fabic M, Choi Y, Bird S. A systematic review of Demographic and Health Surveys: data availability and utilization for research. *Bull World Health Organ.* 2012;90(8):604–612.

49. Haj-Yahia MM. Wife abuse and its psychological consequences as revealed by the first Palestinian National Survey on Violence Against Women. *J Fam Psychol.* 1999;13(4):642–662.

50. Rogde S, Hougen HP, Poulsen K. Asphyxial homicide in two Scandinavian capitals. *Am J Forensic Med Pathol.* 2001;22(2):128–133.

51. Dobash RE, Dobash RP, Cavanagh K, Medina-Ariza J. Lethal and nonlethal violence against an intimate female partner: comparing male murderers to nonlethal abusers. *Violence Against Women.* 2007; 13(4):329–353.

52. Glass N, Laughon K, Campbell JC, et al. Non-fatal strangulation is an important risk factor for homicide of women. *J Emerg Med.* 2008;35(3):329–335.

53. Abrahams N, Jewkes R, Martin LJ, Mathews S, Vetten L, Lombard C. Mortality of women from intimate partner violence in South Africa: a national epidemiological study. *Violence Vict.* 2009; 24(4):546–556.

54. Campbell JC, Glass N, Sharps PW, Laughon K, Bloom T. Intimate partner homicide: review and implications of research and policy. *Trauma Violence Abuse*. 2007;8(3):246–269.

55. United Nations Office of Drugs and Crime. Global study on homicide. 2011. Available at: http://www.unodc.org/ documents/data-and-analysis/statistics/ Homicide/Globa_study_on_homicide_ 2011_web.pdf. Accessed April 16, 2013.

56. Campbell JC, Webster D, Koziol-McLain J, et al. Risk factors for femicide in abusive relationships: results from a multisite case control study. *Am J Public Health.* 2003;93(7):1089–1097.